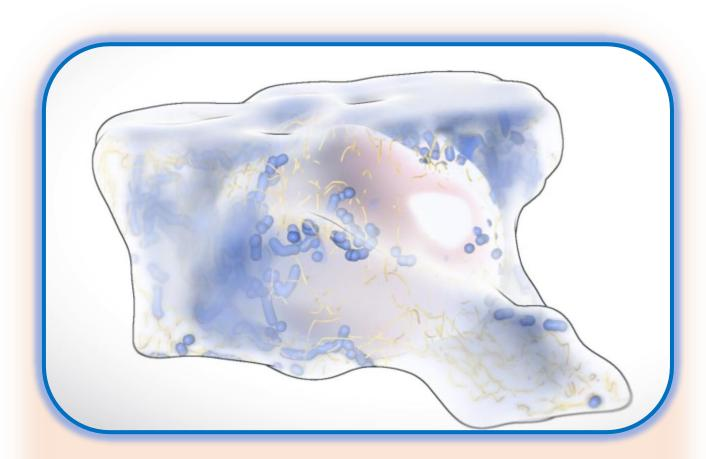
DEMONSTRATING THE VALUE OF VISUALIZATION

HIGHLIGHTS FROM THE 2017 PACIFICVIS VISUAL DATA STORYTELLING CONTEST

Matthew Brehmer, Kyungwon Lee, Ivan Viola, Jinwook Seo, & Bongshin Lee



"The Birth of a Virtual Cell"

Peter Mindek, Johannes Sorger, Tobias Klein, David Kouřil, Daniel Toloudis, Gregory R. Johnson, Liya Ding, Graham Johnson, & Ivan Viola

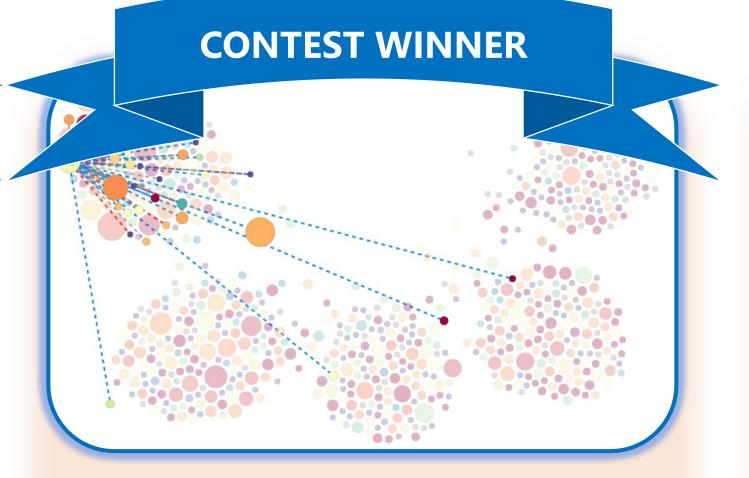
vimeo.com/pviscontest



"Rescue Signatures in the Mediterranean"

Jeremy Boy, Katherine Hoffmann, Amanda Zerbe, Felicia Vacarelu, & Miguel Luengo-Oroz (UN Global Pulse)

rescuesignatures.unglobalpulse.net vimeo.com/pviscontest (video)



"Bullies & Victims: How Bullying Incidents Vary in Grades and How They are Reported"

Oh-Hyun Kwon, Jia-Kai Chou, & Kwan-Liu Ma (University of California, Davis)

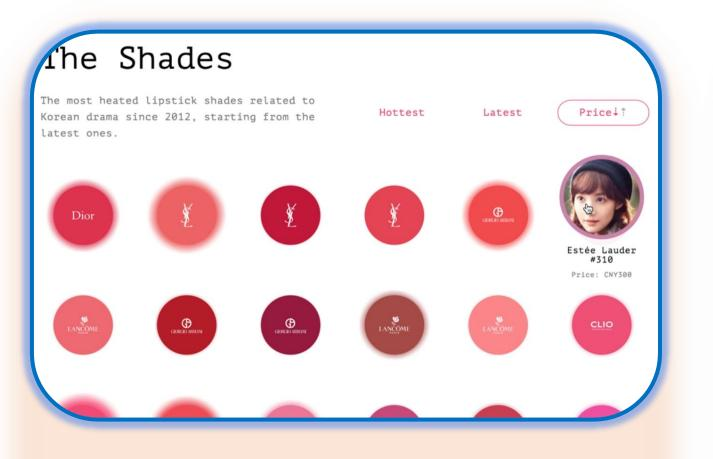
http://kwonoh.net/bullying



"The Rise and Fall of the Greater China's Economy"

Liuhuaying Yang & Zhengyan Yu

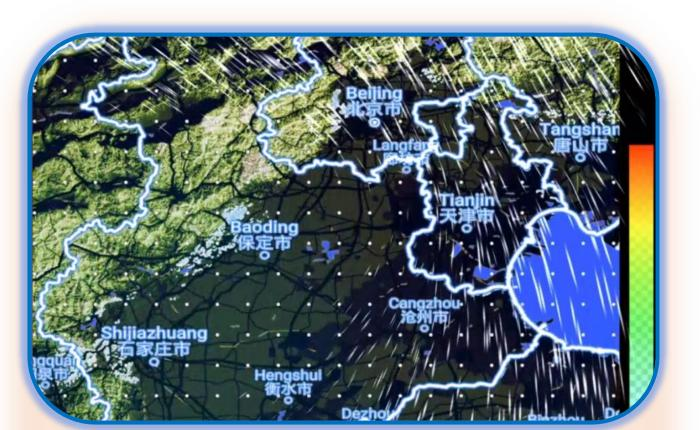
vimeo.com/pviscontest



"The New "Lipstick Effect" - Hit Korean Drama Boosts Sales of Lipstick Products"

Fei Fang & Wei Zhang (University of Hong Kong, Zhejiang University)

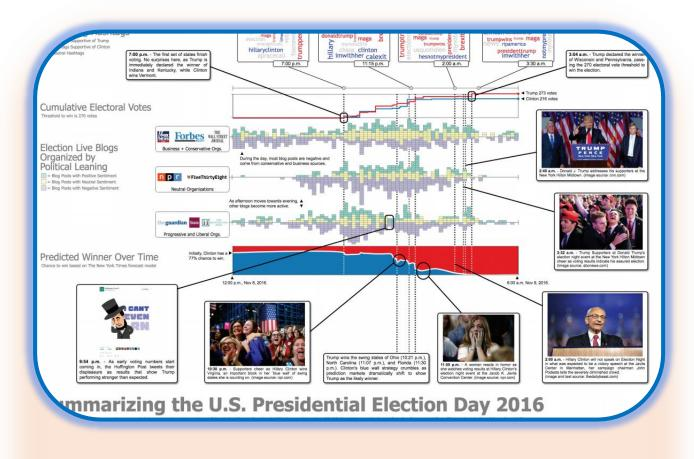
feifang.github.io/New-Lipstick-Effect



"How Wind Affects Air Pollution in Beijing"

Ziping Xu & Haochuan Xu (Peking University)

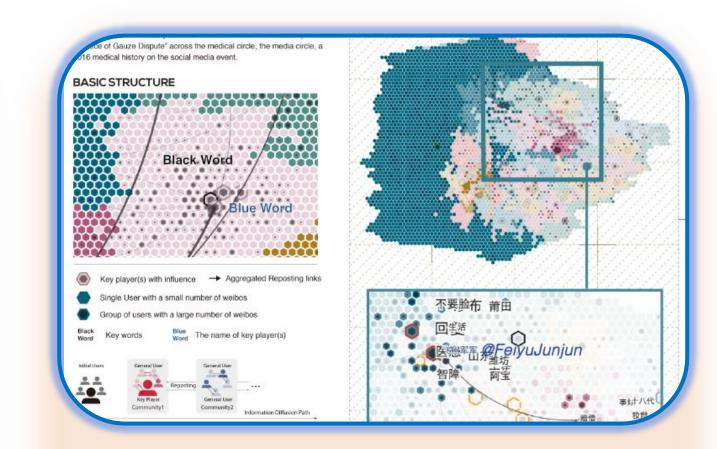
vimeo.com/pviscontest



"Summarizing the U.S. Presidential Election Day 2016"

Chris Bryan, Keshav Dasu, Sravya Divakarla, & Kwan-Liu Ma (University of California, Davis)

pacificvis.snu.ac.kr/programs#contest



"Ferment and Counter Revolution: A Visual Storytelling for "Gauze Event" in Social Media"

Zhibang Jiang, Siming Chen, Shuai Chen, Yumiao Sun, & Xiaoru Yuan (Peking University)

vimeo.com/pviscontest

ABOUT THE CONTEST

Data-driven storytelling is an increasingly popular topic in the visualization research community and a maturing art form in the visualization practitioner community.

The overarching research contribution of this contest is threefold: to collect and archive visual data-driven stories that can demonstrate the value of visualization; to further a critical discussion as to what it means to tell stories about data with visualization; and to identify approaches and trade-offs for visualization design in storytelling contexts.

- 15 contest submissions submitted January 28th, 2017
- 1 contest chair and 2 judges assigned to each submission
- 10 submissions accepted,2 withdrawn
- 8 final submissions presented during PacificVis poster session
- 1 winner, 1 honorable mention awarded during banquet

2018 CALL FOR PARTICIPATION

- Choose any publicly-available dataset and communicate a narrative: i.e., a series of insights.
- Choose your format: a website, a short video, a data comic, or an infographic; it must feature visualization, and it cannot be previously published.
- Submit a 150-word **abstract** + list of data sources & tools used.
- January 19th, 2018: Submission deadline via PCS.
 - February 7th, 2018: Notification sent to authors.
 - February 21st, 2018: Final notification.
 - April 10th 13th, 2018: IEEE PacificVis Symposium in Kobe, Japan

www.pvis.org contest@pvis.org

Do you tell stories with data?

Want to judge the 2018 contest?

Speak to a contest organizer!

2017 CONTEST JUDGES



Do you

tell stories

with data?

Speak to

a contest

organizer!

Want to judge

the 2018 contest?

ANDREWS

Medical
Illustration
Gallery Director,
Augusta University



ROST

Data Visualizer & 2016 Knight

Mozilla Open

News Fellow

lisacharlotterost.de



KENNEDY
ELLIOTT
Graphics Editor,
National
Geographic
oblio.co



JONATHAN
SCHWABISH
Urban Institute
DataViz Specialist,
PolicyViz
podcast host
policyviz.com



NATHALIE MIEBACH Data Sculptor, nathaliemeibach.com



BENJAMIN
WIEDERKEHR
Interaction
Designer &
Managing Director,
Interactive Things

interactivethings.com

CONTEST ORGANIZERS



MATTHEW BREHMER Microsoft Research



KYUNGWON LEEAjou
University



IVAN
VIOLA
TU
Wien





MATTHEW BREHMER Microsoft Research



INGRID HOTZ Linköping University



HIDENORI WATANAVE Tokyo Metro. University

